What does printing a thesis entail?

P-NUT Printersmarktet 2012 January 24th



What does printing a thesis entail?

- Lay-out of thesis
- How to make a correct digital file
- Deliver manuscript to printer
- Printproof and approval for printing
- Printing process and delivery
- Apply for ISBN-number





Lay-out of thesis (inside)

- Size
- Fonts: Sans-Serif / Serif
- Line spacing
- Margins
- Position page numbers
- Helpdesk: 053-4826262!





Type of paper

The type of paper influences the:

- Readability
- Colour
- Type of binding






Binding methods

- Options:
- Perfect-bind (10 working days)
- Sewn-glued (12 working days)
- Sewn and bound (Hardcover)



Perfect bind










Sewn and Bound







- Front, back, spine and bookmark
- Various colour-options



Printing cover

- Your cover can be printed in:
- Full colour
 - C(yaan), Y(ellow), M(agenta) and blac(K)

- Spot colour
 - (P)antone (M)atching (S)ystem





Laminate

- Gloss
- Matt



Extra options

- UV coating
- Cover with flaps
- Cover printed as 4/1
- Cover printed on special paper
- Embossing



Cover design

3 ways to handle this:

- Templates on our website
- Our designdepartment
- Online tool





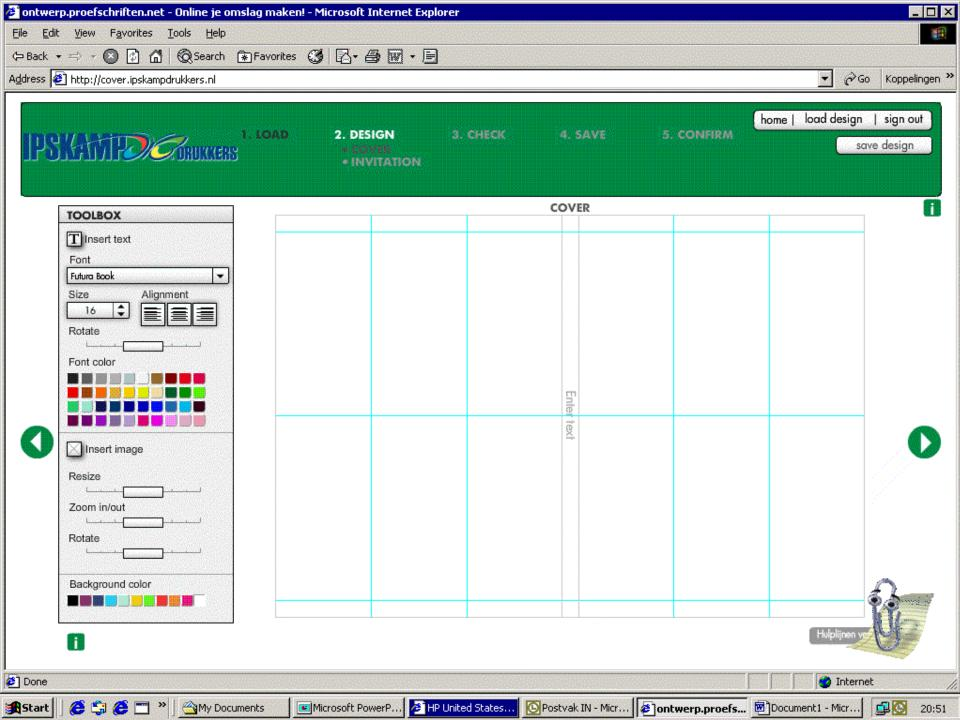
Online tool to lay out cover

cover.ipskampdrukkers.nl

- No access or experience with graphic software needed!
- Just upload your pictures, insert text, etc.
- For free, on your computer!







How to make a correct digital file

Points of attention:

- Embedded fonts
- CMYK and RGB
- Bleeding
- Resolution
- File-check tool
- Helpdesk: 053-4826262!





Word to PDF

Een kopie van het document opslaan



PowerPoint-presentatie

Het bestand opslaan als PowerPoint-presentatie.



PowerPoint-voorstelling

Een presentatie opslaan die altijd wordt geopend in de weergave Diavoorstelling.



PowerPoint 97-2003-presentatie

Een kopie van de presentatie opslaan die volledig compatibel is met PowerPoint 97-2003.



OpenDocument-presentatie

De presentatie in het Open Document Format opslaan.



PDF of XPS

Een kopie van de presentatie als PDF- of XPS-bestand publiceren.

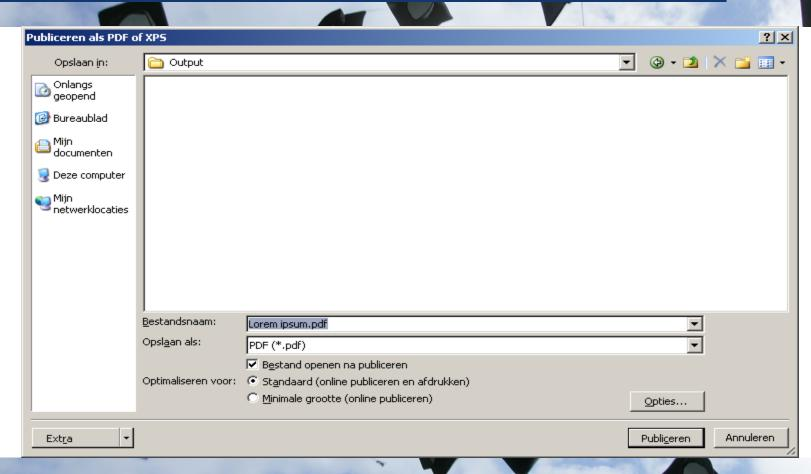


Andere indelingen

Het dialoogvenster Opslaan als openen en een keuze maken uit de mogelijke bestandstypen.

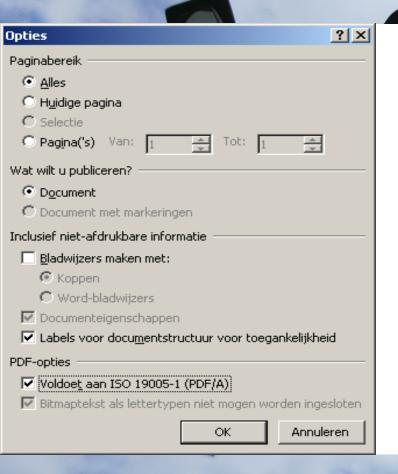


Word to PDF II



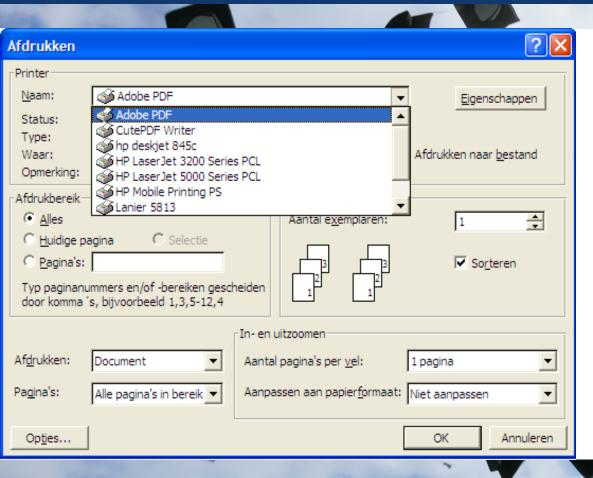


Word to PDF III



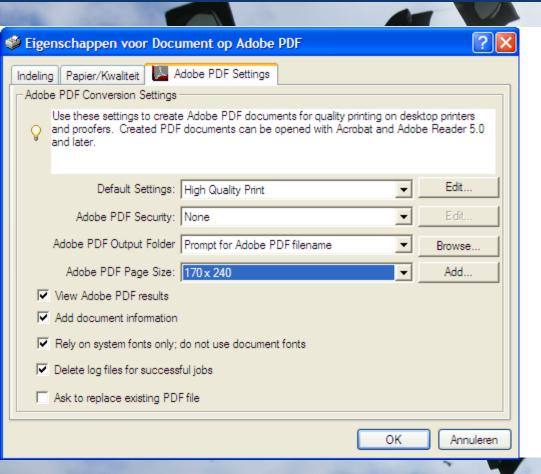


Acrobat to PDF





Acrobat to PDF





Resolution





72 DPI





How to make a correct digital file

Preffered File formats:

- Inside: PDF file
- Cover: QuarkXpress, Photoshop, InDesign, Illustrator, Online tool





File-delivery

- E-mail
- FTP
- Uploadtool



Printproof

Cover and bookmark:

Full-colour print

Inside:

 A4 print showing frame of B5 format





Printing process and delivery

- Perfect-bind book: 6 working days
- Sewn-glued book: 8 working days
- Express-service, delivery within 1 week!
 - Digital printing
 - Digital proofs
 - Binding method: perfect bind
 - Max. quantity: 225 ex.

Delivery at any address in the Netherlands included





Printing options

- Off-set printing
 - From roughly 225 copies, perfect quality, many types of paper
- Digital offset printing
 - From 1 till roughly 225 copies, perfect quality, perfect full-colour options
- Printing on Demand (POD)
 - From 1 till 200 copies, less quality, less types of paper





Special offer

Special offer: 12,5% Discount Register at our booth!



Questions

Thank you for your attention!

