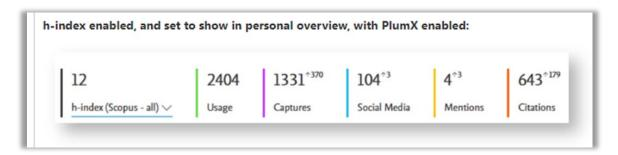
## December 2022

# h-index source and time range expansion

Pure now provides a choice of citation source and time span (5-, 10- or All years) for the h-index metric. Visibility of the h-index within the personal user overview is now configurable, and personal users have access to multiple sources and time ranges (if enabled by Pure Administrators). The h-index is also available in reporting and the Pure Portal.



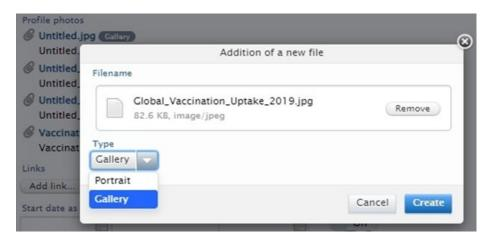
### My gallery: image carousel available on Researcher profile

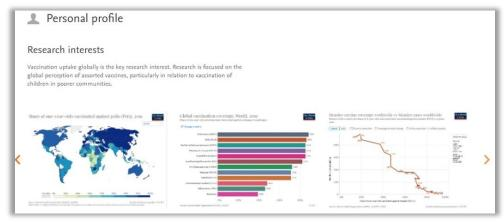
Personal users can add/remove images available on the researcher profile page from their Personal user overview > Edit profile > Personal identification > Profile photos.

To create 'My gallery':

- Edit personal profile in Personal user overview > Edit profile > Personal identification > Profile photos.
- 2. Add images in the 'Profile photos' section.
- 3. Set image type to 'Gallery'.

All the images marked as 'Gallery' will be visible in a carousel under the 'Research interests' section of the Researcher profile.

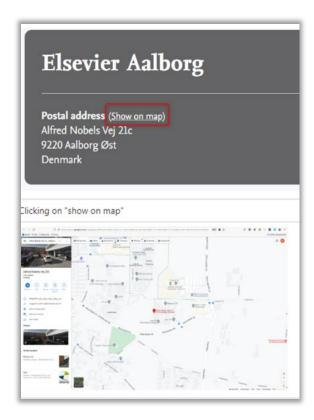




### Google Maps: thumbnail replaced with a direct link to map

We are introducing a more practical map format on pages that support maps (Organization unit, Activity, Equipment/Facility, Prizes, Datasets): now, instead of simply viewing a thumbnail showing a zoomed-in location, the visitors will be able to select 'Show on map' and view the location directly on Google Maps. There, they can access additional information about the location and explore route options.

The map information is shown on the Portal only for supported content types and only if location information is provided in the Metadata > Geolocation section, and the visibility settings allow display on Portal.



#### Datasets: OpenAIRE required fields and status check on datasets

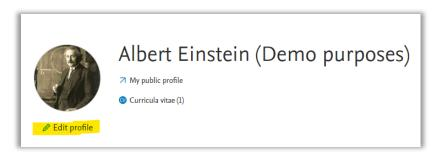
to align with OpenAIRE guidelines for dataset interoperability (https://guidelines.openaire.eu/en/latest/data/index.html). it is now possible for users to add License information at the record and file level. The users can also get an easy overview of whether a particular dataset is OpenAIRE-compliant through the newly added OpenAIRE compliance check.



### Option to add job description

When the job title (from the UT-HR system) isn't complete, or when you wish to be displayed in the Public portal with another job description it is now possible to add a job description. The job description overrules the job title in the Pure portal.

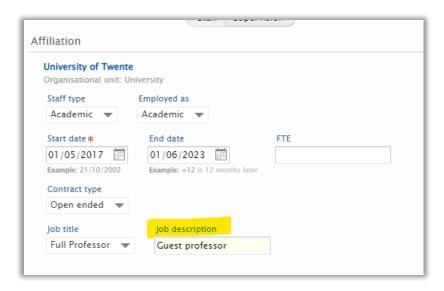
• edit your profile in the Pure backend:



• In the organisational affiliations section, choose edit:



• enter the Job description:



• click 'update' at the bottom of the page and click 'Save'

In the Pure portal, the job description is now displayed:

