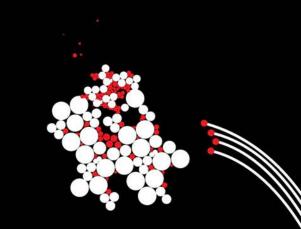

UNIVERSITY OF TWENTE.



QUICK OVERVIEW OF REPORTS IN EVASYS

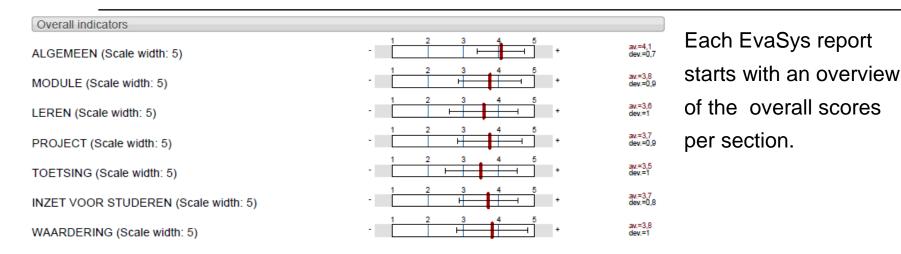


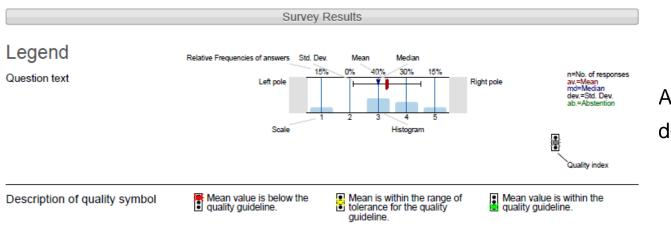


EVASYS REPORTS

- The EvaSys survey tool can be used at the UT for online and paper surveys.
- This presentation contains a few examples of standard reports in EvaSys.
- In 2015-2016, the tool will be rolled out more broadly and more options will become available.

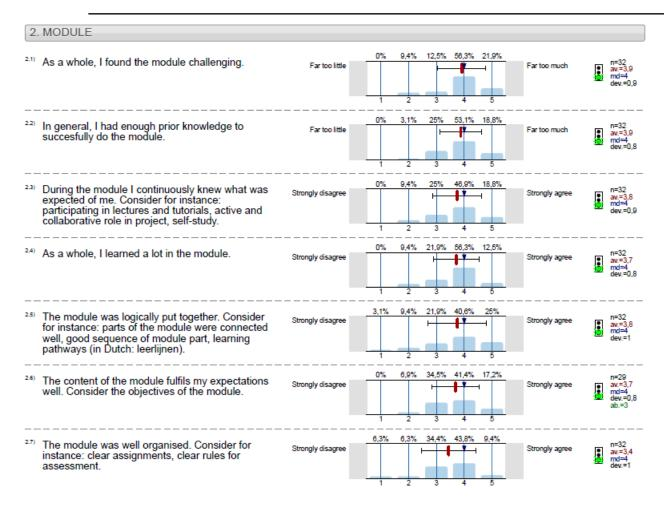
EVASYS REPORTS PAGE 1: OVERALL SCORES AND LEGEND





A legend explains the detailed report.

EVASYS REPORTS PAGE 2: REPORT PER QUESTION



The detailed report contains the results per survey question.

EVASYS REPORTS PAGE 1: OVERALL SCORES AND LEGEND

Comments Report	For online surveys, the
7. APPRECIATION	answers to open
^{7.3)} I found the following to be the strongest points of the module.	questions are
 Alles paste goed bij elkaar en speelde op elkaar in. 	displayed at the end of
■ De projecten	the report.
De projectopdrachten reflecteerden goed wat we hadden geleerd in de theorievakken.	
De vakken waren goed op elkaar afgestemd en het was leuk dat de twee vakken in het project terug kwamen heel fijn dat er op vrijdag alleen een werkcollege gepland was.	
Er waren genoeg mogelijkheden vragen te stellen. De question uren voor het project. Dat toetsen opgedeeld werden in deeltoets.	For paper surveys, the
Goede colleges OS	scanned originals can
Interview alumnus	be compiled into a
Goede samenhang tussen de vakken en het project	•
Leuke interessante onderwerpen, goed project om de theorie direct in toe te passen. OR was goed te relateren aan de praktijk	report.
Euke vakken	
OS waren hele goede colleges waar je veel aan had bij het project en toetsen.	
Goede wiskunde assistenten tijdens werkcolleges.	
e samenhang.	

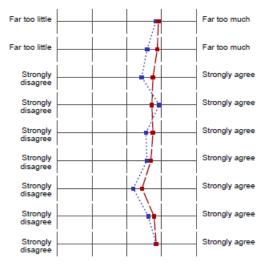
EVASYS REPORTS OPTIONAL: PROFILE LINE REPORT

2. MODULE

- 2.1) As a whole, I found the module challenging.
- 2.2) In general, I had enough prior knowledge to succesfully do the module.
- 2.3) During the module I continuously knew what was expected of me. Consider for instance: participating in lectures and tutorials, active
- 2.4) As a whole, I learned a lot in the module.
- 2.5) The module was logically put together. Consider for instance: parts of the module were connected well, good sequence of
- 2.6) The content of the module fulfils my expectations well. Consider the objectives of the module.
- 2.7) The module was well organised. Consider for instance: clear assignments, clear rules for assessment.
- 2.5) I was satisfied with the time-table. Consider changes and timely information.
- 2.9) The digital learning environment, including information provision, was good. Consider: Blackboard, Orisis, web site(s).

3. LEARNING

- 3.1) I have learned a lot thanks to the teachers, tutors, teaching assistants, etc.
- 3.2) The study material had a good fit with the subject. Consider for instance: books, lecture notes, guidelines, articles.
- 3.3) In general, the teaching and learning in the module had a good fit with how I learn. Consider for instance: to think first than do,
- 3.4) I have learned much from collaborating with my fellow students.

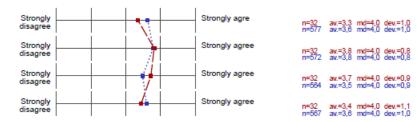


n=32 av.=3,9 md=4,0 dev.=0,9 n=573 av.=3.8 md=4.0 dev.=0.8 av.=3,9 md=4,0 dev.=0,8 av.=3,6 md=4,0 dev.=1,0 n=32 n=574 av.=3,8 md=4,0 dev.=0,9 av.=3,4 md=4,0 dev.=1,0 n=32 n=577 av.=3,7 md=4,0 dev.=0,8 av.=3.9 md=4.0 dev.=0.9 n=32 n=576 n=32 av.=3,8 md=4,0 dev.=1,0 av.=3,5 md=4,0 dev.=1,0 n=574 av.=3,7 md=4,0 dev.=0,8 av.=3,6 md=4.0 dev.=0,8 n=29 n=547 av.=3,4 md=4,0 dev.=1,0 av.=3,2 md=3,0 dev.=1,1 n=32 n=32 av.=3.8 md=4.0 dev.=0.9 av.=3.6 md=4.0 dev.=1.0 n=576 n=32 av.=3,8 md=4,0 dev.=0,8

av.=3,8 md=4,0 dev.=0,9

n=571

To compare survey results with a different group of results (last year, entire curriculum, UT as a whole, etc.), a Profile Lines Report can be generated.



ADITIONAL OPTIONS

- This overview was an example of the standard report.
- More reporting options are available.
- See the <u>TELT website</u> for more details and contact information.